

CITY COUNCIL PRESENTATION THIRD QUARTER 2023

CHIEF C. J. DAVIS



VIOLENT CRIMES TOTALS FOR THIRD QUARTER 2022 & 2023



Ē



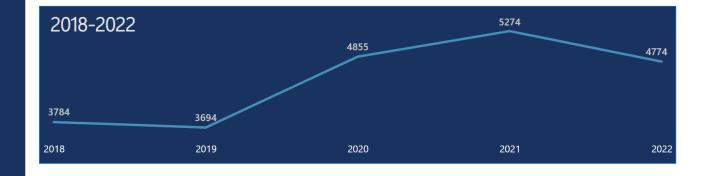
Aggravated Assault by Month

*UCR 13A AGGRAVATED ASSAUL

Ē

Aggravated Assault by Year





Interstate Shootings by Month

*UCR 13A AGGRAVATED ASSAULT/09A Murder

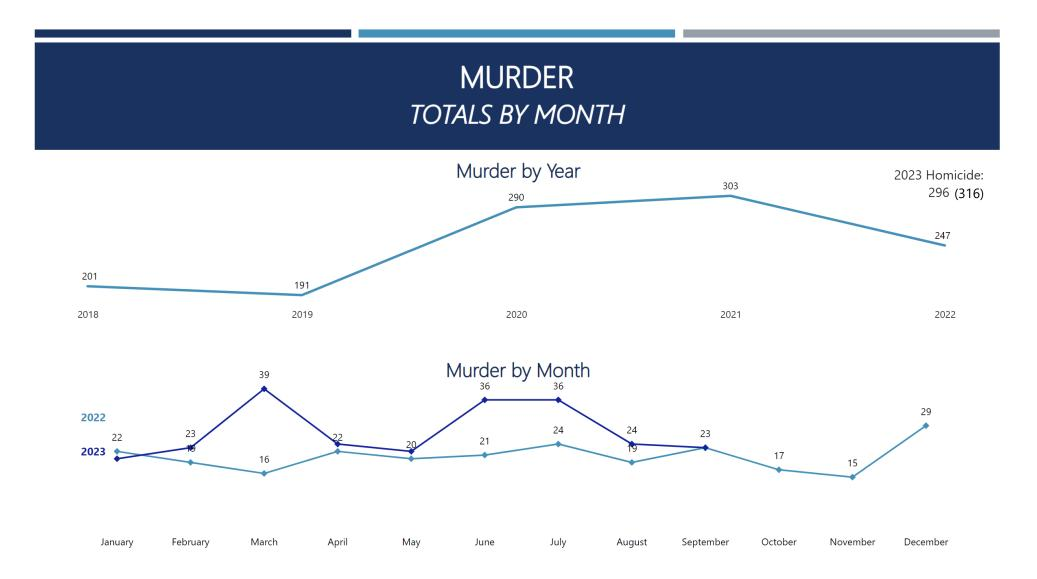
Interstate Shootings YTD

*UCR 13A AGGRAVATED ASSAULT/09A Murder

Interstate Shootings by Year

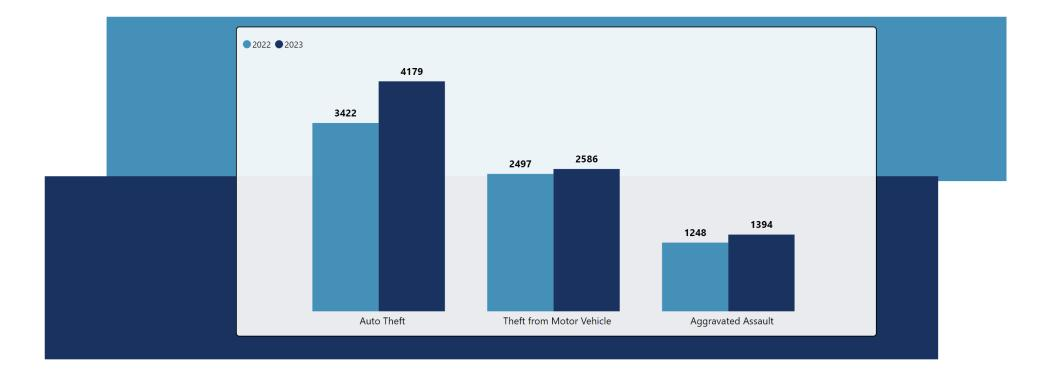
*UCR 13A AGGRAVATED ASSAULT/09A Murder





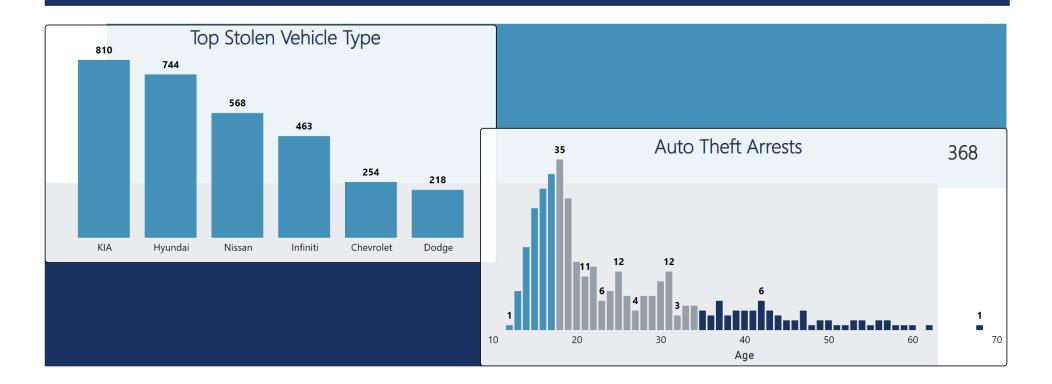
Ē

Third Quarter MPD Crime Drivers



MPD Third Quarter 2023 Auto Theft & Arrest

Ē

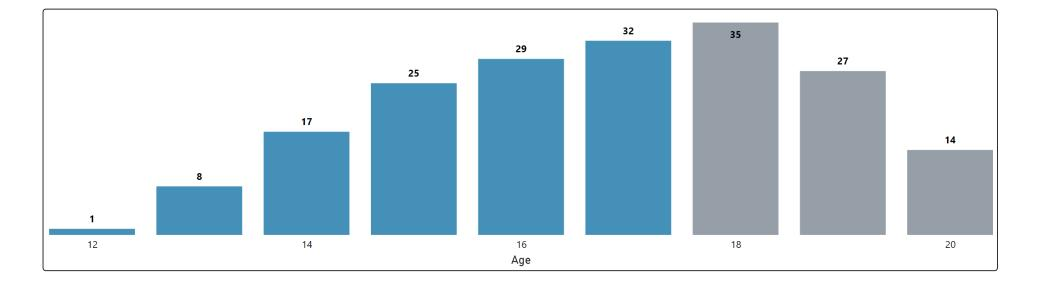


Third Quarter 2023 Auto Theft by Age: Juvenile & 18/19/20

112 Count of Juveniles

Ē

76 Count of 18,19, & 20



Chop Shop Arrests









*Ongoing investigation- several incidents related to chop shops have yielded arrests with recovered property

• Auto Theft Task Force officers responded to a chop shop complaint and after executing a search warrant, several stolen vehicles, stolen firearms, and drugs were recovered. Johnnie Davis, Fatina Hewitt, and Javon McKinney were arrested and charged.



 The Multi-Agency Gang Unit served a search warrant regarding a drug investigation and apprehended Justin Blue and Dantrell Royal in possession of various narcotics, ammunitions, handguns, and currency. Justin Blue is also responsible for various auto thefts and theft from motor vehicle incidents throughout the city, along with two shootings where one incident was fatal.



Dantrell Royal, 20, was charged with Possession of a Controlled Substance with the Intent to Manufacture/Deliver/Sell of Marijuana, Possession of a Firearm During the Commission /Attempt to Commit a Dangerous Felony, Possession of Drug Paraphernalia, Prohibited Weapons, Possession of a Controlled Substance of Promethazine. Royal is out on a \$5,000 bond.




Justin Blue, 18, has been charged with First Degree Murder, Aggravated Assault (4X), Vandalism \$1,000-\$2,500, Reckless Endangerment with a Deadly Weapon, Unlawful Possession of a Weapon, Theft of Property \$10,000-\$60,000, Auto Burglary (17X), Theft of Property \$1,000 or less (7X), and Violation of Probation.



On August 17th, 2023, four men drove a truck through the front doors at Buster's Liquors. Once inside, the men loaded the bed of the pickup truck with liquor bottles. One of the men, Malik Pigram, was seen fleeing the scene on foot. As he crossed Highland, he was struck by a passing motorist. Officers soon located Pigram hiding under a nearby vehicle and took him into custody. Pigram was armed with a loaded 9mm handgun at the time of his arrest.

Pigram, who has previously been convicted of Attempted Carjacking, was charged with **Burglary of a Business** and **Convicted Felon in Possession of a Handgun**.



On August 31st, 2023, a man was approached by an armed suspect as he walked out of a business on South Third. The suspect, later identified as Davonte Vortis, demanded the victim's keys, then fled in the victim's car. Approximately 40 minutes later, Vortis entered another business and robbed the clerk at gunpoint.

Responding officers spotted Vortis as he fled the second robbery in the carjacked vehicle. Although Vortis attempted to elude officers, the car soon broke down and he was captured. He was armed with a gold 9mm handgun at the time of his arrest.

Vortis was charged with **Carjacking**, **Aggravated Robbery**, **Employment of a Firearm during a Dangerous Felony**, and **Intentionally Evading Arrest in an Automobile**.



On September 7th, 2023, a man was shot while attending a concert at the FedEx Forum. During the subsequent investigation, investigators discovered that the shooter was attempting to shoot a third man but struck the victim by mistake. The intended victim provided investigators with information that led to the identification of Kevin Young. Investigators were able to positively identify Young, a known gang member, through additional cell phone video of the incident.

Young, who was already out on bond on a slew of felony charges including First Degree Murder, was indicted for **Reckless Endangerment with a Deadly Weapon** and **Unlawful Possession of a Weapon**. When officers served the warrant, Young was found with six handguns, three AR-15 rifles, and over 400 grams of marijuana.

Month to Date & Year to Date Precinct Breakdown

Month To Date	2022	2023	Number	% Change	+/-	
Raines Station	568	597	29	5.11%	+	
Mt. Moriah Station	505	557	52	10.30%	+	
Airways Station	361	422	61	16.90%	+	
Ridgeway Station	573	632	59	10.30%	+	
North Main Station	357	377	20	5.60%	+	
Austin Peay Station	673	557	-116	-17.24%	-	
Crump Station	639	550	-89	-13.93%	-	
Tillman Station	569	620	51	8.96%	+	
Appling Farms Station	709	757	48	6.77%	+	
Totals	4,954	5,069	115	2.32%	+	

Month To Date SUMMARY - Below you will find the daily Part One Crime statistics from September 01, -September 30, 2022/2023

Year To Date SUMMARY - Below you will find the daily Part One Crime statistics from January 1 - September 30, 2022/2023

Year To Date	2022	2023	Number	% Change	+/-
Raines Station	4,526	5,874	1348	29.78%	+
Mt. Moriah Station	4,308	5,449	1141	26.49%	+
Airways Station	3,072	3,874	802	26.11%	+
Ridgeway Station	4,849	6,365	1516	31.26%	+
North Main Station	2,933	3,718	785	26.76%	+
Austin Peay Station	4,747	5,180	433	9.12%	+
Crump Station	4,582	5,438	856	18.68%	+
Tillman Station	4,754	5,682	928	19.52%	+
Appling Farms Station	6,187	7,870	1,683	27.20%	+
Totals	39,958	49,450	9492	23.75%	+

28 Day & 365 Day Precinct Breakdown

28 Days	2022	2023	Number	% Change	+/-
Raines Station	529	561	32	6.05%	+
Mt. Moriah Station	475	519	44	9.26%	+
Airways Station	332	389	57	17.17%	+
Ridgeway Station	526	592	66	12.55%	+
North Main Station	343	349	6	1.75%	+
Austin Peay Station	639	528	-111	-17.37%	-
Crump Station	600	520	-80	-13.33%	-
Tillman Station	530	576	46	8.68%	+
Appling Farms Station	651	718	67	10.29%	+
Totals	4,625	4,752	127	2.75%	+

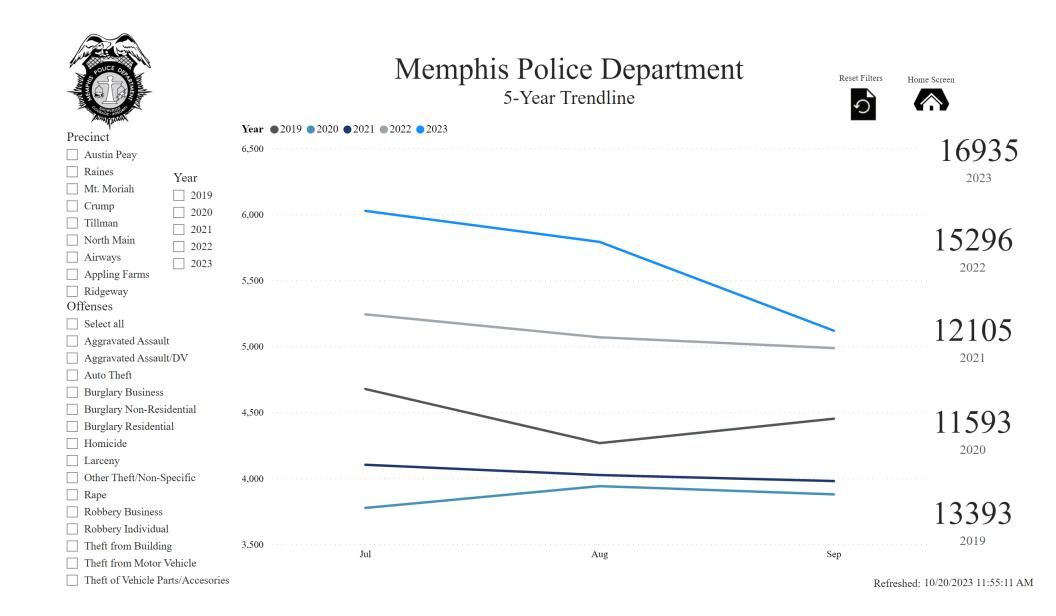
28 Days SUMMARY- Part One Crime statistics from September 3, - September 30, 2022/2023

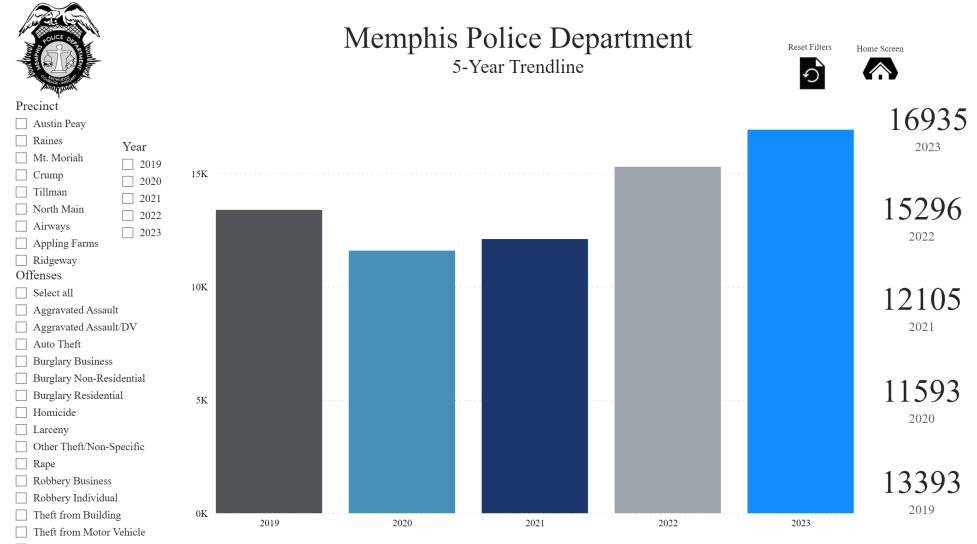
365 Days SUMMARY- Part One Crime statistics from Oct 01/Oct 01- Sep 30, 2021/2022, 2022/2023

365 Days	2021/2022	2022/2023	Number	% Change	+/-
Raines Station	6,042	7,539	1497	24.78%	+
Mt. Moriah Station	5,568	7,225	1657	29.76%	+
Airways Station	3,986	5,026	1040	26.09%	+
Ridgeway Station	6,306	8,383	2077	32.94%	+
North Main Station	3,771	4,852	1081	28.67%	+
Austin Peay Station	5,961	7,070	1109	18.60%	+
Crump Station	5,916	7,174	1258	21.26%	+
Tillman Station	6,114	7,461	1347	22.03%	+
Appling Farms Station	8,184	10,710	2526	30.87%	+
Totals	51,848	65,440	13592	26.22%	+

Month to Date & Year to Date Part 1 Breakdown

City	Month to Date				Year to Date			
	2022	2023	+/-/=	% Chg	2022	2023	+/-/=	% Chg
Assault-Agg(All)	573	663	90	15.7%	5,398	5,724	326	6.0%
Assault-Agg	407	304	-103	-25.3%	3,673	3,592	-81	-2.2%
Assault-Agg DV	164	188	24	14.6%	1,673	1,601	-72	-4.3%
Child Abuse Agg	2	4	2	100.0%	43	43	0	0.0%
Aggravated Assault - Int	0	5	5	500.0%	0	12	12	1200.0%
Aggravated Assault - Fir	0	162	162	16200.0%	9	476	467	5188.9%
Auto Thft	1,153	1,205	52	4.5%	6,963	12,230	5,267	75.6%
Bur-Non-res	39	51	12	30.8%	411	552	141	34.3%
Bur-Residential	290	321	31	10.7%	2,701	2,811	110	4.1%
Bur-Bus	101	172	71	70.3%	1,236	1,758	522	42.2%
Homicide	23	25	2	8.7%	205	266	61	29.8%
Murder	23	22	-1	-4.3%	181	241	60	33.1%
Negligent Manslaughter	0	0	0	0.0%	5	1	-4	-80.0%
Justifiable Homicide	0	3	3	300.0%	19	24	5	26.3%
Larceny(All)	2,552	2,377	-175	-6.9%	21,027	23,754	2,727	13.0%
Shoplift Fel	35	57	22	62.9%	352	444	92	26.1%
Shoplift Misd	643	776	133	20.7%	5,183	7,300	2,117	40.8%
Th Build	286	223	-63	-22.0%	2,307	2,108	-199	-8.6%
Th Fr M/V	785	690	-95	-12.1%	6,524	7,641	1,117	17.1%
Th Veh Parts	371	182	-189	-50.9%	3,039	2,352	-687	-22.6%
Th Other Trailer	36	22	-14	-38.9%	264	283	19	7.2%
Other Th/Non-Specific	302	323	21	7.0%	2,397	2,690	293	12.2%
Rape	43	33	-10	-23.3%	270	288	18	6.7%
Robbery-Bus	17	22	5	29.4%	184	195	11	6.0%
Robbery-Per	163	200	37	22.7%	1,563	1,872	309	19.8%
Robbery-In	123	146	23	18.7%	1,21	1 1,510	299	24.7%
Carjacking	37	33	-4	-10.8%	328	258	-70	-21.3%
Robbery Ind - Vehicle Sto	2	14	12	600.0%	21	71	50	238.1%
Robbery Ind - DV	1	7	6	600.0%	3	33	30	1000.0%
Part 1 Totals	4,954	5,069	115	2.3%	39,958	49,450	9,492	23.8%





Theft of Vehicle Parts/Accesories

Refreshed: 10/20/2023 11:55:11 AM